Current state of fresh water in Te Awarua-o-Porirua Whaitua

Brent King
Senior science coordinator
GWRC



What are we reporting and why?

- E. coli indicates how safe it is to use the river for swimming and other activities where we might swallow water
- High levels of some contaminants can directly affect the growth, reproduction and survival of plants, insects and fish that live in the river
- Grades decreasing levels of protection from these effects

Grade	Narrative descriptor
Α	Very good
В	Good
С	Fair
D	Poor
Е	Very poor



What is the catchment modelling and how can you use it?

- We can't and don't monitor everywhere
- Use known patterns in water and contaminant generation, transport and removals
- Trained to local conditions with local data



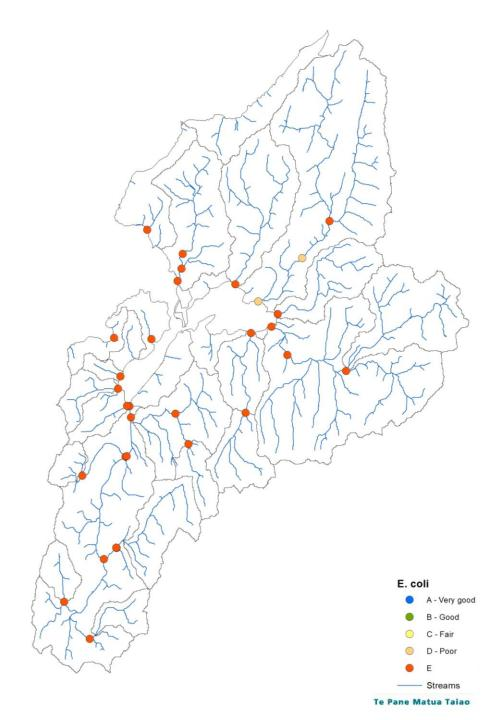
What is the catchment modelling and how can you use it?

- Look for the big patterns
- Results graded (A-E)
- Draw on your own and others' knowledge



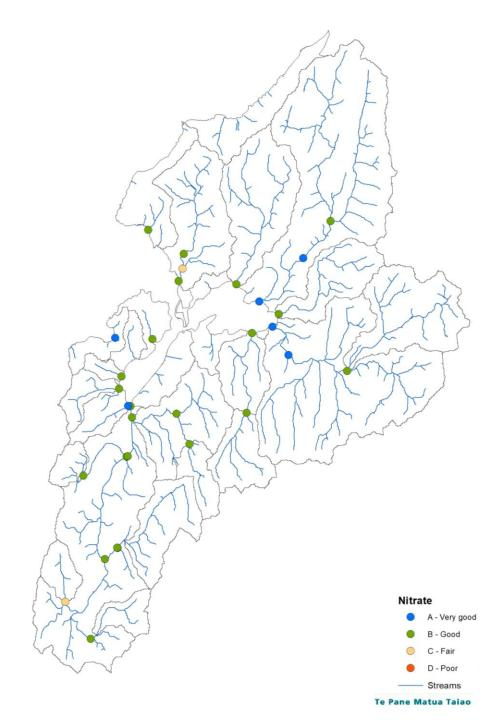
E. coli

- Results showed poor (D) and very poor (E) conditions everywhere
- Poor both when its dry and wet
- Major sources
 - Livestock on grazed pasture
 - Stormwater and faulty sewer connections
 - Wastewater overflows
- Limited dilution and die-off with low flows and short catchments



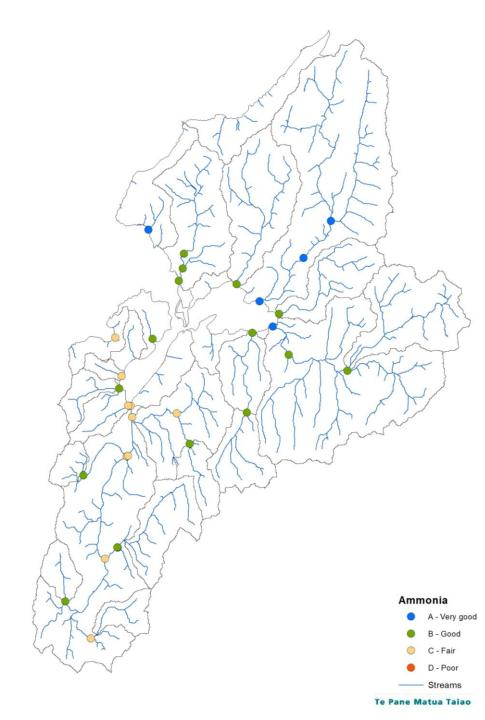
Nitrate toxicity

- Mainly very good (A) and good
 (B) results overall
- Dry conditions usually very good, good results during wetter periods
- Main sources
 - urban greenspace
 - grazed pastures
- Take care with results in small catchments



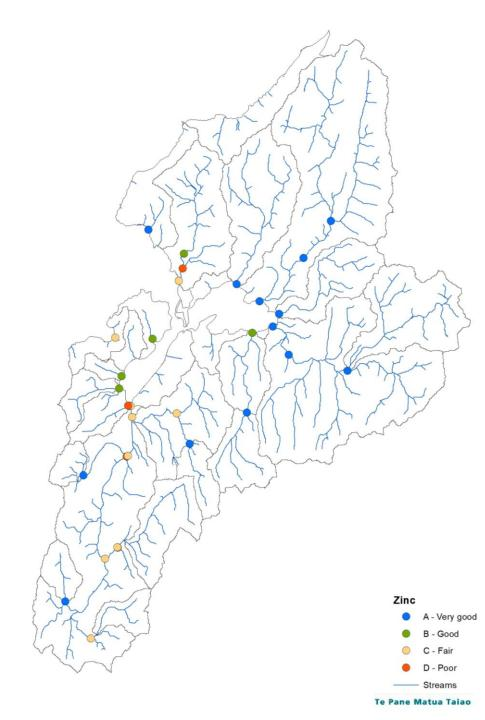
Ammonia toxicity

- The model tended to predict worse toxicity grades than the observed data
- Fair (C) results associated with wastewater overflows
- Dry and wet weather flows generally good (B) or very good (A) in urban and rural areas
- Good results likely to be better than reported in many places



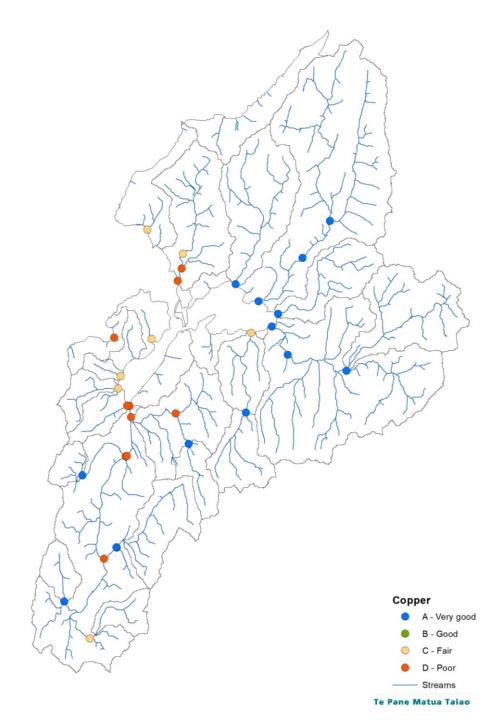
Zinc toxicity

- Generally very good (A) in rural areas
- Fair (C) or poor (D) in urban areas in both wet and dry conditions
- Major sources
 - commercial and industrial areas
- The four poor results are in small catchments, though these do have high levels of those major sources



Copper toxicity

- Generally very good (A) in rural areas
- Fair (C) or poor (D) in urban areas particularly in wet conditions
- Major sources
 - Roads
 - Residential
 - Commercial and industrial areas



Modelled current state of fresh water in Te Awarua-o-Porirua Whaitua

- Questions
- Exercise to use these and other knowledge sources

